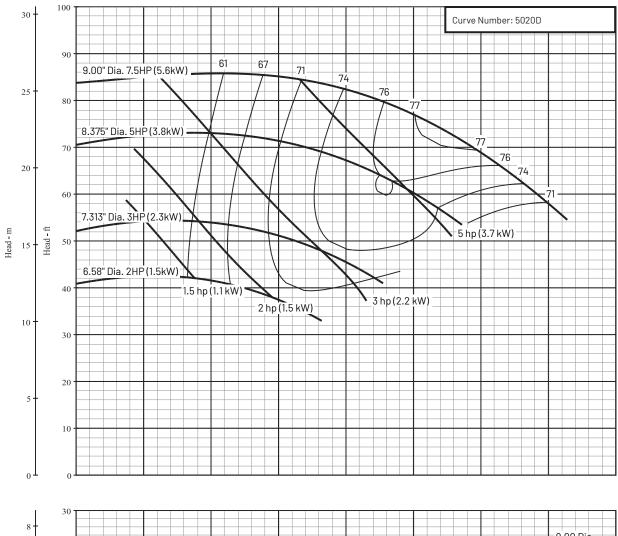
Series Name: B2-1/2Z\_M

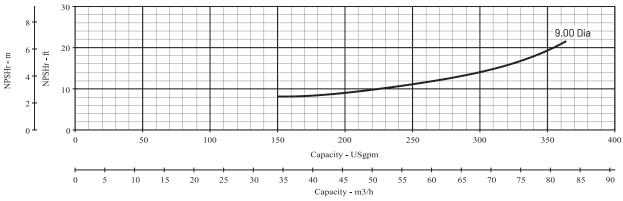
Department of Energy Requirements		
PElcL	0.91	
	B2-1/2ZM	
Model		
Imp. Dia. (in.)	9.00	

Pump	Size:	2-1/	2 x	3	X	9	M
------	-------	------	-----	---	---	---	---

	nfigurations	Available Cor
1	B2-1/2ZPM	CCMD
Maximu	B2-1/2ZRM	Frame
Based	B2-1/2ZQM	SAE

Curve Conditions		
Nominal RPM	1740	
Maximum Working Pressure	266 psi (18 bar)	
Based on Fresh Water @ F	68 (20 C)	



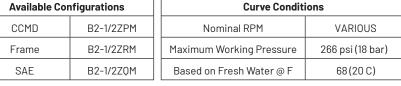


Series Name: B2-1/2Z\_M

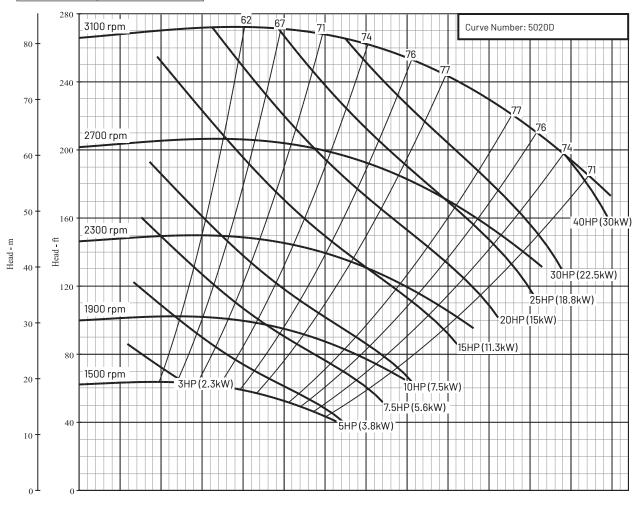
Department of Energy Requirements		
PElcL	0.91	
	B2-1/2ZM	
Model		
Imp. Dia. (in.)	9.00	

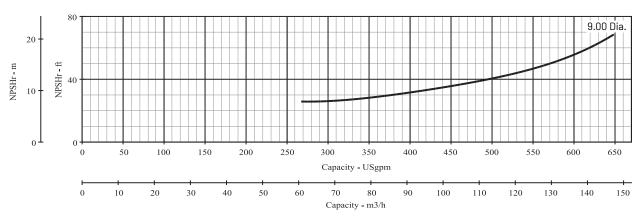
r	nfigurations
	B2-1/2ZPM

Curve Conditions			
Nominal RPM	VARIOUS		
Maximum Working Pressure	266 psi (18 bar)		
Based on Fresh Water @ F	68 (20 C)		



Pump Size: 2-1/2 x 3 x 9 M





This product as sold in U.S. is regulated by 10 CFR Parts 429 and 431.

## 293 Wright Street | Delavan | WI 53115 | www.BerkeleyPumps.com

All Pentair trademarks and logos are owned by Pentair. All other brands or product names are trademarks or registered marks of their respective owners. Because we are continuously improving our products and services, Pentair reserves the right to change specifications without prior notice. Pentair is an equal opportunity employer. ${\rm BK12975D0E}~(11/15/19)~@~{\bf 2019~Pentair~plc.~All~Rights~Reserved.}$